

Distance (miles) to Bala Lake Railway

IOURNEY TIMES & GENERAL INFORMATION

Single journey time approx. 30 minutes. Return journey time: starting at Llanuwchllyn 1hr 10 min approx.; starting at Bala 1hr 30 min to 1hr 45 min to allow for engines taking on coal and water.

Trains call at Llangower as shown in the timetable. When Pentrepiod Halt is open trains call there approx. 5mins. after departure from Llanuwchllyn and approx. 5mins. after departing Llangower for trains starting at Bala.

At the time of publication Pentrepiod Halt was not open. Llangower station is open but may be closed without notice if Covid social distancing measures are re-imposed. Tickets from intermediate stations must be purchased online (this can be done up to time of departure) and passengers intending to join the train must give a clear signal to the driver.

NOTE: All trains finish their day's work at Llanuwchllyn; It is therefore not possible to make a return trip with the last departure from Bala.

Whilst every care will be taken to ensure that trains run as advertised the Company reserve the right to vary the published timetable and to alter, cancel or suspend any train without notice and accept no liability for any loss, delay or inconvenience thereby caused.

CAFE & FREE PARKING at Llanuwchllyn. There is only roadside parking and a shelter at Bala Station.

PARTY BOOKINGS and special services by arrangement with the General Manager; Tel. Llanuwchllyn Station (01678 540666).

INTERESTED IN VOLUNTEERING?

The railway is assisted in its operations by volunteer enthusiasts and the members of its supporting society; Cymdeithas Rheilffordd Llyn Tegid. As well as providing train crews, volunteers and society members also carry out a wide range of other tasks, connected with the maintenance and running of the railway.


Members receive free and concessionary travel and a quarterly illustrated magazine keeping them in touch with events. The Society is keen to welcome new members, details of membership and volunteering are available on the Supporters tab on our main website or enquire at Llanuwchllyn station.

We have exciting plans to extend the railway find out more at www.balalakerailwaytrust.org.uk

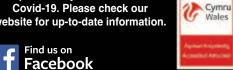
Design2Print, Llandudno: 01492 876610

A PERFECT DAY OUT

The railway provides an ideal centrepiece for a day's visit to Bala Lake (Llyn Tegid). A round trip of just over 1 hour can be broken at your destination station to enjoy other activities - a pleasant 15 minutes walk into Bala town for shopping or merely browsing. Access is available to the lake shore for swimming, fishing or simply lazing by the waterside.



Information subject to change, particularly in relation to Covid-19. Please check our website for up-to-date information.



YR ORSAF **LLANUWCHLLYN GWYNEDD LL23 7DD** Ffôn: 01678 540666




Tim Gregson and Sarah Everton Main photo: David Jones

www.bala-lake-railway.co.uk enquiries@bala-lake-railway.co.uk



LLYN TEGID



LLANUWCHLLYN AND BALA (LL23 7DD) (LL23 7BS)

Book Online www.bala-lake-railway.co.uk



Steam Safe! Covid Safe!





Find us on Facebook